Model P215 Piston Flow Meter (Analog) 25 cc/min to 35 liters/min

SPECIFICATIONS

Flow Range 25 cc/min to 35 liters/min

Accuracy (at 3 cP) \pm 0.2% of reading over a 200:1 range, or

 \pm 2mV (or 4 μ A), whichever is greater

Maximum Operating Pressure 210 bar (3000 psi)

Displacement 47.6 cc/rev
Weight 10.4 kg
Recommended Filtration 10 micron

Port Size(s) 1/2" NPT or #8 SAE

Fluids Most non-aqueous, organic liquids



Body Stainless steel, type 303

Pistons Nitride hardened stainless steel, type 303

Crankshaft Stainless steel

Bearings All ball bearings, 440C stainless steel

O Rings Viton®- standard • Teflon®, Perfluoroelastomer - optional

ANALOG TRANSMITTER

Output Signal Any range of \pm 10V or \pm 20mA Linearized and damped with anti-dither protection

Power Supply Requirements Two Models: 12Vdc @ 90 mA, 24Vdc @ 45 mA

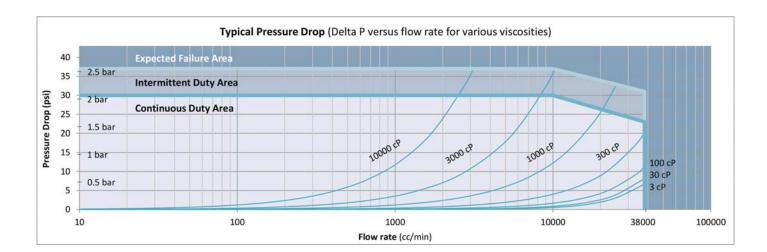
Ambient Operational Range -40°C to 80°C, Single piece – Two piece to 110°C

Metered Liquid Temp Range -40°C to 90°C, Standard model (based on 20° ambient) -40°C to 225°C. Two piece high

-40°C to 225°C, Two piece high temperature model

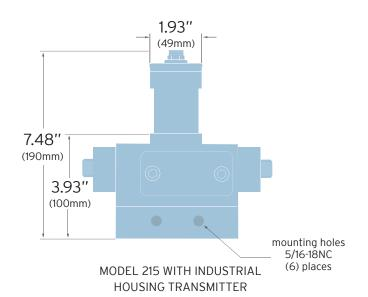
Compliance CE Certified. Ex-proof version available with ATEX/IECEX II 2 G Ex db IIB Tx Gb as well

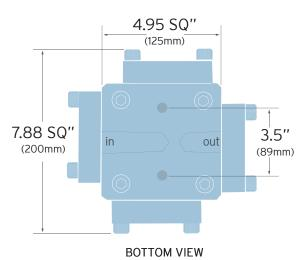
as UL, cUL certification for Class 1, Division 1, Groups C and D, Tx

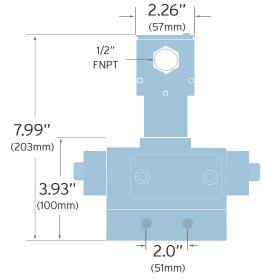


Model P215 Flow Meter (Analog)

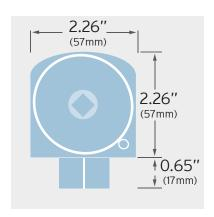
CONNECTIVITY/DIMENSIONS (Not to scale)







MODEL 215 WITH EX-PROOF HOUSING TRANSMITTER

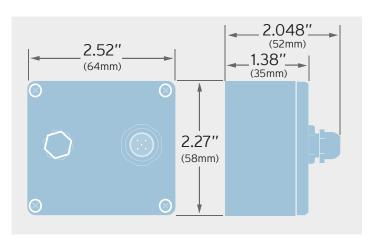


EX-PROOF HOUSING TOP VIEW

ELECTRICAL CONNECTION - ANALOG TRANSMITTERS

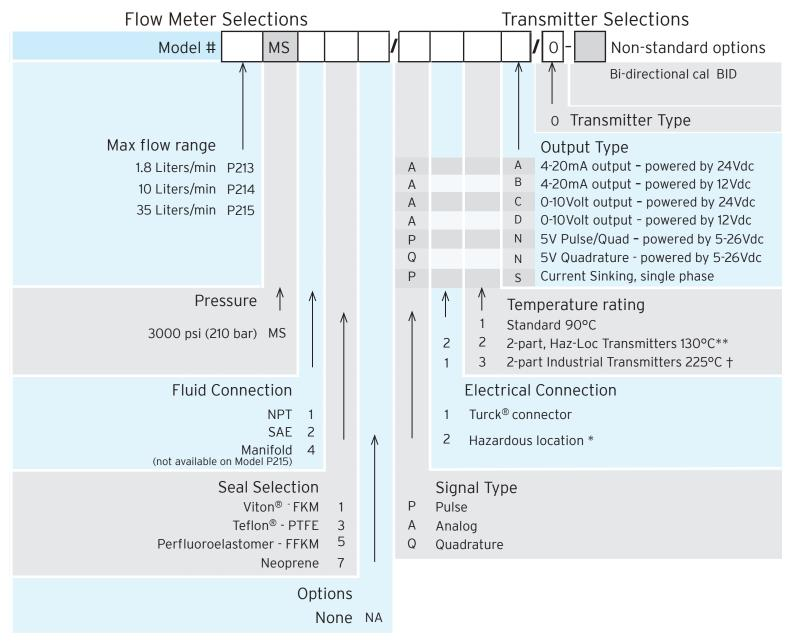
4 3 5		Turck® Connector	
	PCA Label	Pin #	Mating Cable Wire Color
Power *	V+	1	Brown
Common	Com	4	Black
Signal Output (+)	Sig	5	Grey
Signal Output (-)	Ret	2	White
Case Ground	Case	3	Blue

^{*} Please specify 12Vdc or 24Vdc operation



REMOTE PCA ENCLOSURE FOR HIGH TEMPERATURE TRANSMITTERS (2 meter interconnect cable, not shown)

Positive Displacement Flow Meters Piston Type, 3000 psi (210 bar) rated



Calibration

Price includes unidirectional calibration

^{*} See temp chart

^{**} Receiver portion of 2 part transmitters are not rated Ex-Proof, consult factory

[†] Not available for hazardous location use. (Exceeds 130°C temp. limit.)